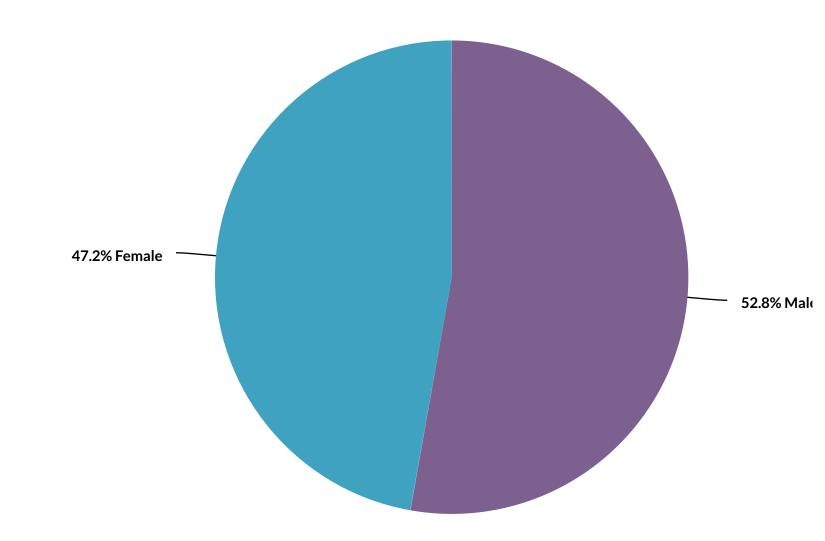


Report for Amy's List

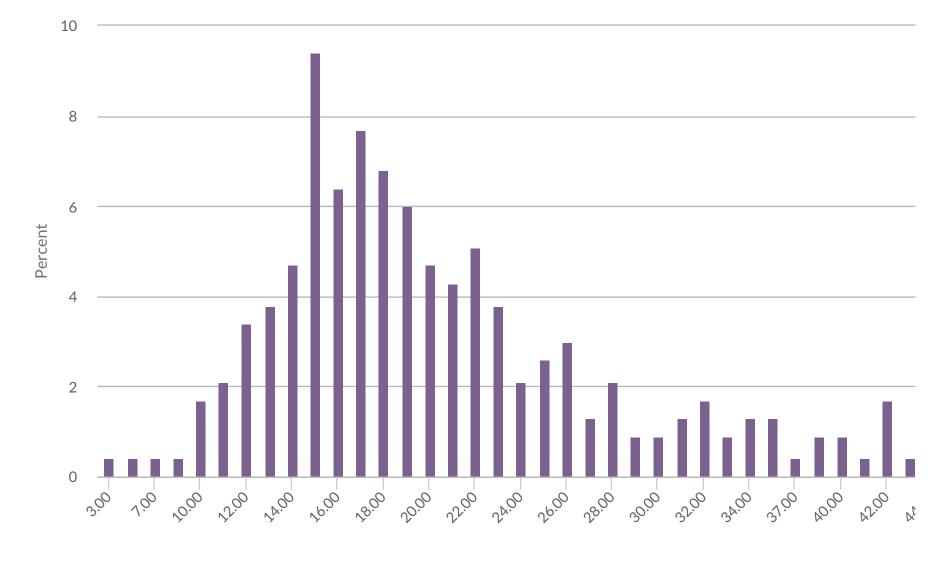
	All Time	•
All Time		•

1. Athlete's gender? (if transgender, please choose birth gender this time)

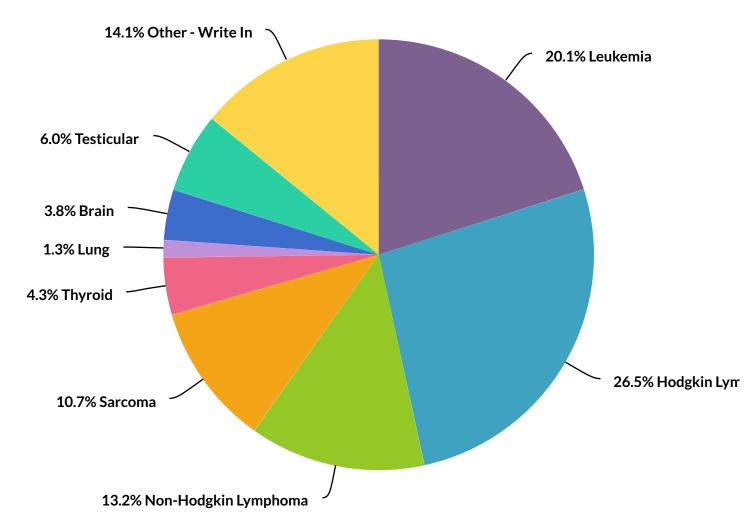


Value	Percent	Count
Male	52.8%	124
Female	47.2%	111
	Total	235

2. Athlete's age at diagnosis?

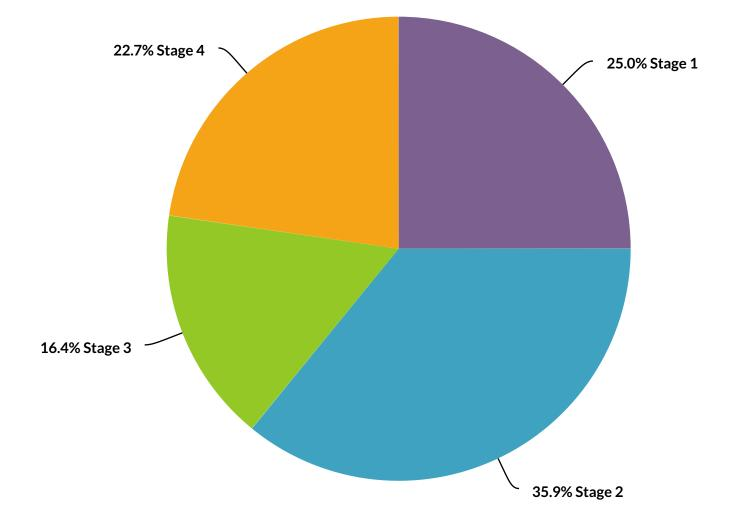


3. What type of cancer was diagnosed?



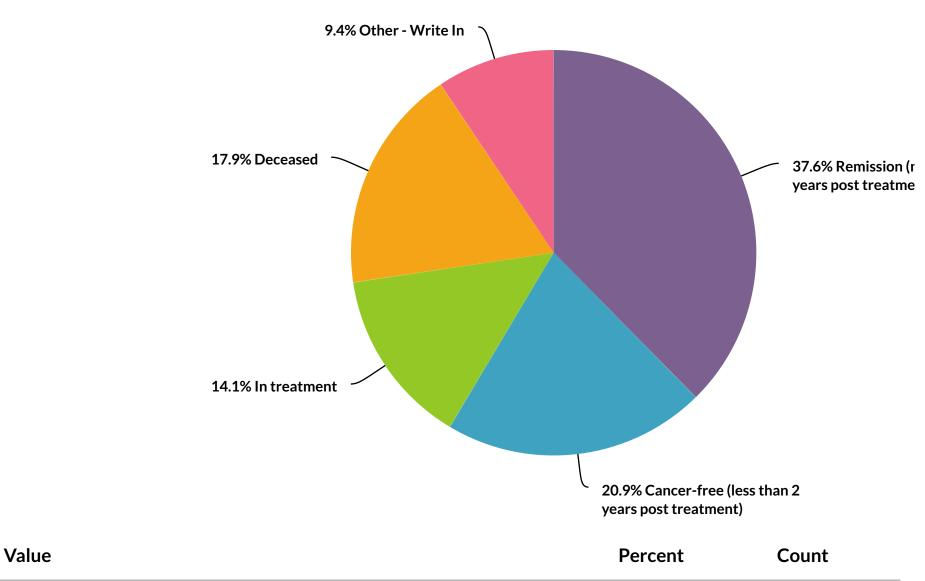
Value	Percent	Count
Leukemia	20.1%	47
Hodgkin Lymphoma	26.5%	62
Non-Hodgkin Lymphoma	13.2%	31
Sarcoma	10.7%	25
Thyroid	4.3%	10
Lung	1.3%	3
Brain	3.8%	9
Testicular	6.0%	14
<u>Other - Write In (click to view)</u>	14.1%	33
	Total	234

4. Cancer stage at initial diagnosis?



Value	Percent	Count
Stage 1	25.0%	32
Stage 2	35.9%	46
Stage 3	16.4%	21
Stage 4	22.7%	29
	Total	128

5. Current health status as it pertains to cancer?



	Total	234
<u>Other - Write In (click to view)</u>	9.4%	22
Deceased	17.9%	42
In treatment	14.1%	33
Cancer-free (less than 2 years post treatment)	20.9%	49
Remission (more than 2 years post treatment)	37.6%	88

6. Has the athlete experienced a cancer relapse?

Chart Loading

7. Primary sport(s) played on synthetic turf? Please select all that apply.

Chart Loading

8. What primary positions were played on turf? Please select all that apply.

Chart Loading

9. Please estimate the number of years played on synthetic turf.

Chart Loading

10. On average how many months each year have been played on synthetic turf?

Chart Loading

11. Including practices, trainings and games, how many hours per week on average have been played on synthetic turf fields during the sport season?

Chart Loading

12. Did the athlete continue to play on synthetic turf after cancer diagnosis?

Chart Loading

13. Please indicate the highest level of sports participation on synthetic turf.

Chart Loading

Powered by

